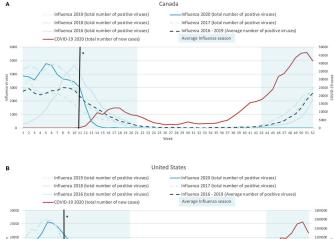


## COVID-19 is not influenza, but it offers lessons on beating it, say researchers

12 May 2021, by Patrick Lejtenyi



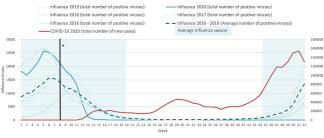


Figure 1. Weekly time-series presentation of COVID-19 cases (for 2020; red line) and influenza cases (for the seasons 2016-2020; blue lines) across the northern hemisphere [Case of Canada (A) and the United States (B)]. \*The week in which the country implemented policy restrictions is noted with a black vertical line. Credit: Graphs originally published in Frontiers in Public Health

If you did not catch the flu this year—and there is an overwhelming chance that you did not—you have COVID-19 to thank.


It's a small consolation, given the enormously disruptive scope of the pandemic. But it's the focus of a new paper published in the journal *Frontiers in Public Health* by two Concordia researchers and their colleagues that studies the 2020 influenza figures from Canada, the United States, Australia and Brazil. The authors show there is a clear relationship between the implementation of COVID-mitigation measures such as hand-washing, masking and social distancing and the spread of the annual flu.

They write that these <u>preventive measures</u> all but eliminated the flu in countries where it can kill tens of thousands of people a year, even as cases of COVID-19 soared.

"With the introduction of COVID-19 mitigation measures, we saw a steep decline in influenza cases in the northern hemisphere," says Jovana Stojanovic, a postdoctoral fellow in the Department of Health, Kinesiology and Applied Physiology and the lead author of the paper.

"Then we also observed that as COVID-19 cases went up and down in different ways, influenza was basically annulled across both the north and south hemispheres. That speaks volumes about how contagious COVID-19 is compared to influenza."

Simon Bacon, a professor of health, kinesiology and applied physiology, co-authored the paper, along with Vincent Boucher and Kim Lavoie at UQAM as well as Jacqueline Boyle and Joanne Enticott of Monash University in Australia.



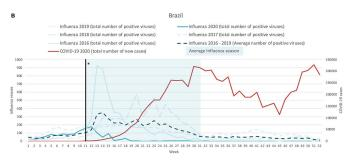




Figure 2. Weekly time-series presentation of COVID-19 cases (for 2020; red line) and influenza cases (for the seasons 2016-2020; blue lines) across the southern hemisphere [Case of Australia (A) and Brazil (B)]. \*The week in which the country implemented policy restrictions is noted with a black vertical line. Credit: Graphs originally published in Frontiers in Public Health.

the southern hemisphere lasts from May to November but in these cases, there was no traditional mid-year spike for flu, though COVID-19 was nearing its second-wave high. Flu cases remained near zero through the end of the year.

## No peaks, all valleys

The researchers initially had two objectives. The first involved using data from FluNet, the World Health Organization's influenza virological surveillance tool. They wanted to see how the epidemiological pattern of the 2019-20 influenza tracked onto the evolution of the COVID-19 pandemic after the introduction of public mitigation measures were introduced in Canada, the United States, Australia and Brazil.

The second was to combat the misleading statements and disinformation being circulated worldwide that COVID-19 was similar to influenza. Their graphs below clearly show the stark differences in transmissibility between the influenza and novel coronavirus.

"In the <u>northern hemisphere</u>, we initially had overlapping flu and COVID-19 cases," Bacon says. "When we introduced basic measures like handwashing, social distancing and wearing masks, the flu was almost totally obliterated while COVID kept going."

The researchers note that the first two graphs, looking at Canada and the United States, show significant reduction of <a href="influenza">influenza</a> cases compared with the averages of the four previous years after mitigation efforts were introduced (indicated by the solid black line). Flu season, which usually runs from October to May, effectively ended a month earlier in Canada and almost two months earlier in the United States. Cases remained close to nil at the start of the 2020 <a href="flu season">flu season</a> in both countries, which roughly coincided with the second COVID-19 wave.

The next set of graphs, showing figures from Brazil and Australia, reveal similar figures. Flu season in

## Easy steps

These findings offer lessons for <u>public health</u> authorities as we eye a post-COVID future, Bacon explains.

"We know the flu is particularly problematic for older individuals and those with respiratory conditions and so on," he says. "When we interact with people in those high-risk brackets, we should maintain some measures like handwashing, maskwearing and social distancing. We're used to them now, so maintaining them moving forward is probably a good idea."

**More information:** Jovana Stojanovic et al, COVID-19 Is Not the Flu: Four Graphs From Four Countries, *Frontiers in Public Health* (2021). DOI: 10.3389/fpubh.2021.628479

Provided by Concordia University



APA citation: COVID-19 is not influenza, but it offers lessons on beating it, say researchers (2021, May 12) retrieved 3 June 2022 from <a href="https://medicalxpress.com/news/2021-05-covid-influenza-lessons.html">https://medicalxpress.com/news/2021-05-covid-influenza-lessons.html</a>

This document is subject to copyright. Apart from any fair dealing for the purpose of private study or research, no part may be reproduced without the written permission. The content is provided for information purposes only.